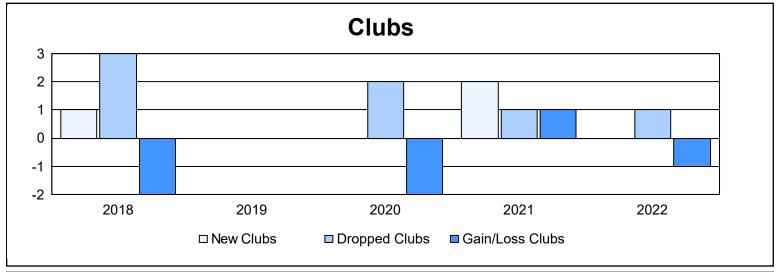
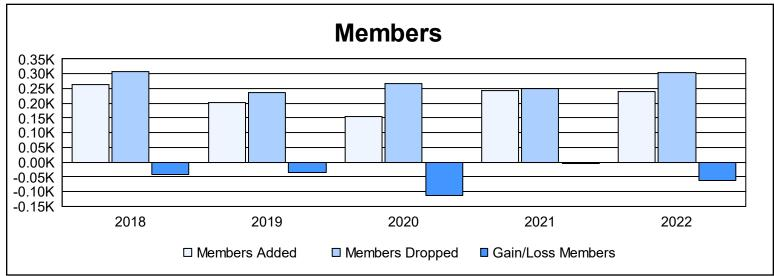
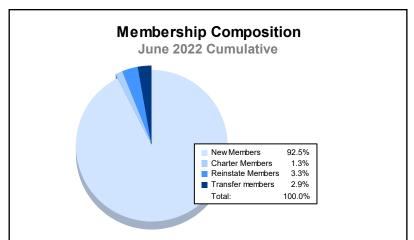
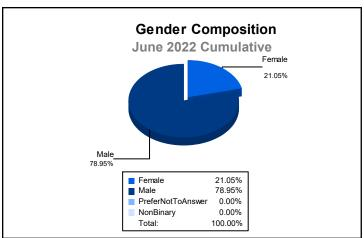
District 4 A1 As of June 2022 Cumulative

Year	New Clubs	Dropped Clubs	Gain/ Loss Clubs	New Members	Charter Members	Reinstate Members	Transfer Members	Total Member Added	Total Members Dropped	Gain/ Loss Members
2017-2018	1	3	-2	187	49	16	12	264	306	-42
2018-2019	0	0	0	176	6	14	5	201	236	-35
2019-2020	0	2	-2	125	1	13	15	154	268	-114
2020-2021	2	1	1	113	115	12	3	243	249	-6
2021-2022	0	1	-1	222	3	8	7	240	304	-64
Average	1	1	-1	165	35	13	8	220	273	-52









MBR0065 Page 2 of 2 9/12/2022 2:34:33PM